Unofficial translation

Fingrid Oyj

The technical requirements and the prequalification process of Fast Frequency Reserve (FFR)

The technical requirements and the prequalification process of Fast Frequency Reserve (FFR)

Table of contents

1	Introduction		
2	2.1 2.2	Ibjecting a Reserve Unit for prequalification Prequalification process Necessary documentation	2 4
3	2.3 Te 3.1 3.2 3.3	Validity period of prequalification test chnical requirements Activating the Fast Frequency Reserve Recovery and reactivation Measurement of frequency	5 5
4	Ve 4.1 4.2 4.3 4.4 4.5	Performing the prequalification test Accuracy requirements concerning measuring and registering equipment Prequalification tests of aggregated Reserve Units Documentation of prequalification test results	
5	Ca	Iculation of the maintained volume of Fast Frequency Reserve	12

The technical requirements and the prequalification process of Fast Frequency Reserve (FFR)

1 Introduction

This document describes the prequalification process for the Reserve Units offered for the maintenance of the Fast Frequency Reserve (FFR) and the verification of compliance with the technical requirements that apply to the Reserve Units. The general requirements concerning Balancing Service Providers have been described in Fingrid's document "Terms and conditions for providers of Fast Frequency Reserve (FFR)".

The purpose of the Fast Frequency Reserve (FFR) is to ensure that the loss of an individual electricity production unit or HVDC link will not cause the frequency to fall below 49.0 Hz. The Fast Frequency Reserve is needed for managing low-inertia situations in the power system and it is procured at times when the amount of inertia so requires.

2 Subjecting a Reserve Unit for prequalification

2.1 Prequalification process

The process illustrated in Figure 2.1 is followed in the prequalification of a Reserve Unit. A Balancing Service Provider is responsible for carrying out the prequalification tests in accordance with Chapter 4 of this document and for delivering the required information (see section 2.2) within the prescribed deadlines. The prequalification test record shall be submitted within a year of the measurement date.

Fingrid is responsible for the verification of the information and measurement results within the deadline prescribed in the process chart and for informing the Balancing Service Provider of the result of the prequalification process.

Fingrid has the right to send its representative to the prequalification tests. The Balancing Service Provider is responsible for the costs caused by the carrying out of the tests and Fingrid only for its own personnel costs.

The technical requirements and the prequalification process of Fast Frequency Reserve (FFR)

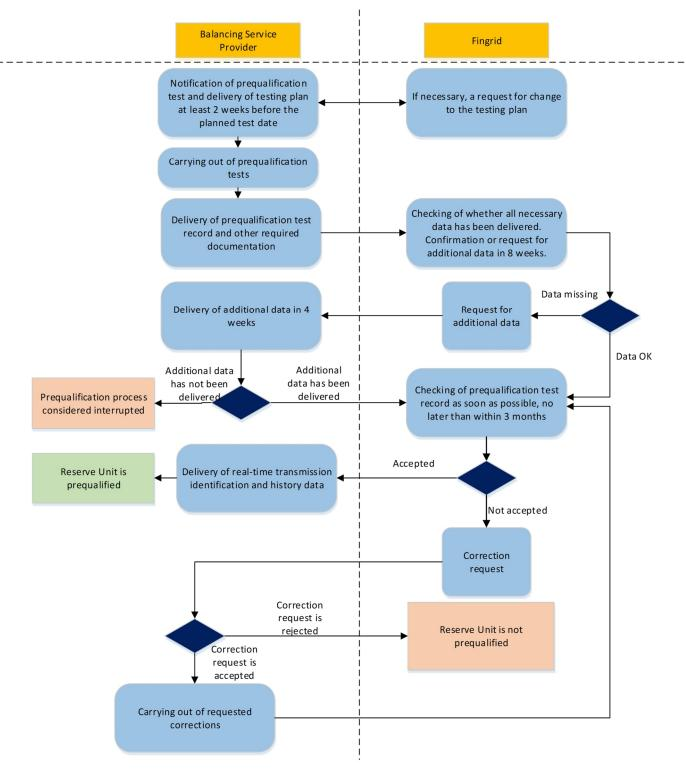


Figure 2.1 Progress of prequalification process

The technical requirements and the prequalification process of Fast Frequency Reserve (FFR)

2.2 Necessary documentation

The prequalification test results shall be documented in a prequalification test record (see item 4.5), which shall be delivered to Fingrid after the prequalification tests.

Moreover, the following information shall be delivered of new Reserve Units, depending on the type of the unit:

Power plants:

- maximum power (MW)
- nominal apparent power (MVA)
- inertia constant *H* (MWs/MVA)
- technical description of the functioning of the control system.

Consumption:

- type of load such as industrial process (what kind of process?), lighting, heating
- maximum power (MW)
- technical description of the functioning of the control system.

Energy storage facilities:

- rated power (MW)
- energy capacity (MWh)
- upper and lower limit of charge level (MWh or %)
- technical description of the functioning of the control system including energy management if applicable.

For aggregated Reserve Units, the provider must submit a technical description of the implementation of the aggregation, the control system and data transfer between the control system and reserve resources.

It is recommended that the above information be delivered before the prequalification test in so far as it is available.

The requirements concerning the reporting and follow-up of reserves have been described in Fingrid's document "Terms and conditions for providers of Fast Frequency Reserve (FFR)". A description of the calculation of real-time data and the identifier used in the sending of the real-time data shall be delivered in connection with the prequalification process of the Reserve Unit. The appropriate saving of history data shall be indicated by delivering history data for a period of at least one hour, during which the Reserve Unit has participated in the maintenance of the Fast Frequency Reserve.

The technical requirements and the prequalification process of Fast Frequency Reserve (FFR)

For Reserve Units whose prequalification test is renewed, the provider must submit the prequalification test record, a sample of the history data and any information that has changed from what was previously submitted.

2.3 Validity period of prequalification test

The validity period of prequalification tests is 5 years from the test date. A prequalification test shall be renewed before the ending of the validity period. A prequalification test shall also be renewed whenever changes influencing reserve operation are carried out on the Reserve Unit, such as renewal of control equipment or change of control parameters.

3 Technical requirements

3.1 Activating the Fast Frequency Reserve

The Fast Frequency Reserve is activated as up-regulation by increasing the delivery of power to the grid or by reducing the consumption of power. When the frequency reaches the threshold, the reserve capacity shall be activated in full within the required activation time. The Fast Frequency Reserve has three alternative combinations of activation frequency and activation time, of which the Balancing Service Provider selects one. The options are presented in Table 3.1.

Table 3.1 Activation frequency and activation time of the Fast Frequency Reserve

Activation frequency (Hz)	Activation time (sec)
≤ 49.70	≤ 1.30
≤ 49.60	≤ 1.00
≤ 49.50	≤ 0.70

For example, the option \leq 49.60 Hz and \leq 1.00 sec means that the reserve must be fully activated in a maximum of one second, if the power system frequency is 49.60 Hz or below. The activation of the reserve can be for example a step or a ramp. During activation, the activated power of the Reserve Unit must not go below the power value at the start of the activation.

There are two options for the minimum support duration (duration of the full activation) of the Fast Frequency Reserve, depending on the speed of the deactivation of the Reserve Unit. Deactivation means restoring the power of the Reserve Unit back to a state where the reserve capacity is not activated. The options are described in Table 3.2. The reserve must remain activated for the minimum duration regardless of the frequency. After the minimum duration, deactivation is permissible regardless of the frequency.

 Table 3.2 Minimum support duration of the Fast Frequency Reserve

Minimum support duration (s)	Maximum speed of deactivation
30 sec	not limited
5 sec	up to 20% of the reserve capacity per second

The power change of the Reserve Unit resulting from the activation may exceed the capacity approved for Fast Frequency Reserve by no more than 20%. Figure 3.1 shows an

The technical requirements and the prequalification process of Fast Frequency Reserve (FFR)

example of a permissible power curve. The overdelivery is calculated from the largest measured value of activated power during the support duration Δt_a . If it is not possible to meet the requirement, the Balancing Service Provider may seek exemption up to 35%. Fingrid may grant an exemption, if the overdelivery on national level does not exceed 20%.

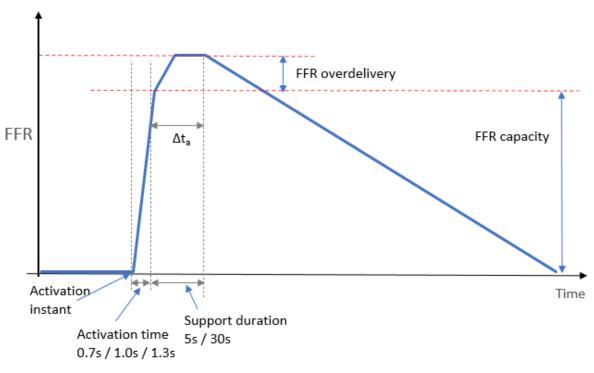


Figure 3.1 Activation of Fast Frequency Reserve

3.2 Recovery and reactivation

The Reserve Unit is allowed to recover subject to certain conditions. Recovery means taking power from the grid, for example, to raise the state of charge of an energy storage or to restore the nominal rotational speed of a converter-connected generator. The recovery power may not exceed 25% of the Reserve Unit's Fast Frequency Reserve capacity.

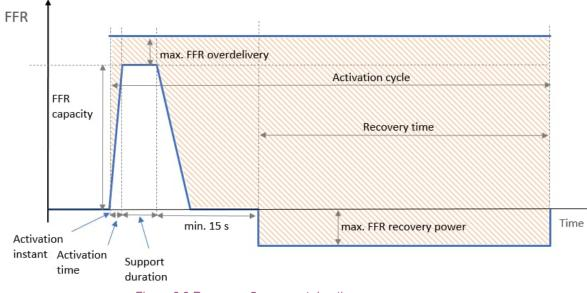
A Reserve Unit, whose minimum support duration is 30 seconds, may start the recovery as soon as the minimum support duration has elapsed (Figure 3.2). A Reserve Unit, whose minimum support duration is 5 seconds, may start the recovery 15 seconds after the minimum support duration has elapsed (Figure 3.3).

The Reserve Unit must be able to reactivate after 15 minutes have passed since the last activation, i.e. the length of one activation cycle is maximum 15 minutes. If the Reserve Unit can activate again faster, it must be able to be activated again during this 15 min period as well. A new activation within a 15 min period is only necessary if the frequency has first recovered above the activation frequency and then falls below it again.

The technical requirements and the prequalification process of Fast Frequency Reserve (FFR)

FFR capacity Activation cycle Recovery time Activation instant Activation time duration

Figure 3.2 Recovery, 30 s support duration





3.3 Measurement of frequency

The Balancing Service Provider can measure the frequency used in the control from a point of its choice in the Electricity system of Finland¹. The accuracy of the frequency measurement must be at least 10 mHz and the sampling interval not more than 0.1 seconds.

¹ Finland excluding the autonomous region of Åland.

The technical requirements and the prequalification process of Fast Frequency Reserve (FFR)

4 Verification of the Fast Frequency Reserve

The Balancing Service Provider shall ensure that a Reserve Unit that contributes to the maintaining of the Fast Frequency Reserve fulfils the technical requirements laid down in this document. The fulfilment of the requirements shall be verified by means of prequalification tests that shall be carried out in a normal operating situation of the Reserve Unit. A number of control settings can be specified for the Reserve Unit, and the functioning of all of these shall be verified by means of prequalification tests.

The adjustment test must be performed with the largest and the smallest reserve capacity that the Reserve provider wants to maintain from the Reserve Unit. If the amount of capacity has no effect on meeting the technical requirements, the testing of the smallest capacity can be omitted by agreeing on the matter with Fingrid.

The requirements and guidelines given in this document shall be followed in the execution of the prequalification tests. If the execution of the prequalification test or its part in the manner specified is not possible due to the properties of the Reserve Unit, the Balancing Service Provider and Fingrid can agree on an alternative method.

4.1 Specification of reserve capacity

The prequalification tests are used for specifying the maximum volume of Fast Frequency Reserve that the Reserve Unit can provide for the reserve market. The active power activated in the time specified in table 3.1 shall be calculated as the reserve capacity. The reserve capacity is determined at an accuracy of 0.1 MW for Reserve Units that belong to categories B or C+D of the accuracy requirement for active power measurement. For reserve units belonging to category A, capacities are determined with an accuracy of 0.01 MW. The categories are set in chapter 3.5.

4.2 Performing the prequalification test

The Reserve Unit shall be connected to the electricity system during the prequalification test. Other controls potentially affecting the active power or the activation of the reserve, such as FCR-N or FCR-D and the automatic frequency restoration reserve (aFRR), shall not be in use.

A synthetic frequency signal is produced for testing the Fast Frequency Reserve. The test signal is primarily produced by an external source, from which the signal is fed into the frequency-measuring device.

Alternatively, the test signal can be generated programmatically in a controller. Since in the latter option the frequency-measurement device is bypassed, the activation of the reserve must additionally be verified on the basis of grid frequency. For the supplementary test, the activation frequency is set close to the nominal frequency so that the reserve is activated by the normal variation of the frequency.

The measuring and data logging must be started at least 2 minutes before applying the test signal. It must be continued until the Reserve Unit has deactivated and is ready to reactivate.

The technical requirements and the prequalification process of Fast Frequency Reserve (FFR)

The synthetic test signal can be a frequency ramp or stepwise frequency changes. The principle of a frequency ramp is shown in Figure 4.1. The ramp starts at 50.0 Hz and ends at 49.40 Hz. The ramp speed shall not exceed 0.2 Hz/s in order for the measurements to indicate the moment when the activation frequency is reached.

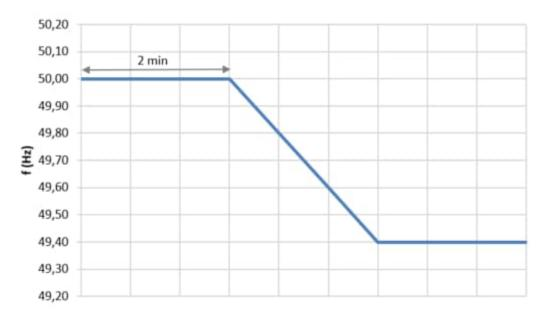


Figure 4.1 Frequency ramp as a test signal

If stepwise frequency changes are used for the test, use the test sequence shown in Figure 4.2. In the first step, the frequency stays no more than 0.05 Hz above the activation frequency of the Fast Frequency Reserve. The reserve must not activate. The frequency is then lowered to the activation frequency or no more than 0.05 Hz below it. The reserve must activate in accordance with the requirements.

The technical requirements and the prequalification process of Fast Frequency Reserve (FFR)

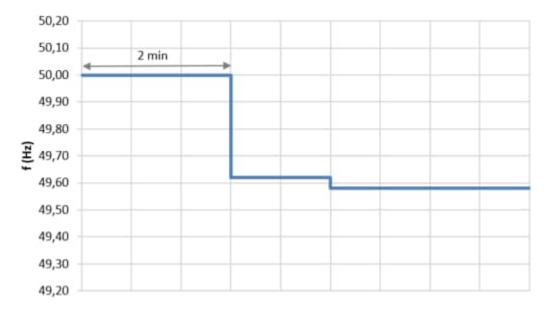


Figure 4.2 Stepwise frequency changes as a test signal when the activation frequency is 49.6 Hz.

4.3 Accuracy requirements concerning measuring and registering equipment

The resolution of the active power measurement shall be 0.01 MW. The required accuracy, in relation to the rated power of the resource(s) being measured, is dependent on the on the rated power according to Table 4.1.

Category	Rated power	Max. inaccuracy
А	P < 1,5 MW	± 5 %
В	1,5 MW ≤ P < 10 MW	± 1 %
C+D	≥ 10 MW	± 0,5 %

The frequency signal fed in the tests shall be measured at a resolution of 10 mHz, and the measuring accuracy shall be 10 mHz or higher.

The sampling interval of registration devices shall not exceed 0.1 seconds.

4.4 Prequalification tests of aggregated Reserve Units

Individual Reserve Resources can be made into an aggregated Reserve Unit. Fingrid has a right to request real-time data and history data separately of the individual resources of an aggregated unit. The rules of the participation of aggregated Reserve Units in the market have been described in the document, "Terms and conditions for providers of Fast Frequency Reserve (FFR)".

Three different methods can be applied to the verification of the control capability of aggregated Reserve Units. The method of execution of the prequalification test shall be agreed upon with Fingrid in advance.

The technical requirements and the prequalification process of Fast Frequency Reserve (FFR)

1. Testing the aggregated unit as a whole

The test signal shall be fed into the upper-level control system, and the activating power shall be calculated as the sum total of the powers of all resources. The Balancing Service Provider shall indicate that the aggregated unit in full fulfils the technical requirements. Adding new resources requires that new prequalification tests be conducted either to the new resources or again to the entire unit.

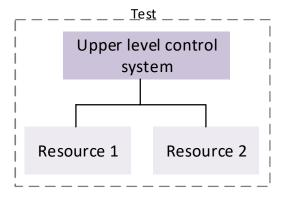


Figure 4.3 Testing of aggregated Reserve Unit as a whole

2. Testing of individual resources separately

Each resource is tested separately. The Balancing Service Provider shall demonstrate that each aggregated resource fulfils the technical requirements independently. The Balancing Service Provider shall also demonstrate that the functioning of the upper-level system fulfils the requirements (for example verification of data transfer delays).

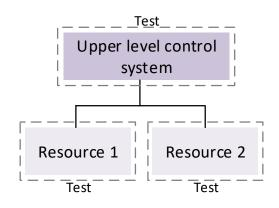


Figure 4.4 Testing of individual resources

3. Type approval

Type approval may be used for identical resources if the Fast Frequency Reserve capacity of a single resource does not exceed 0.1 MW. The Balancing Service Provider must demonstrate that the resources operate identically. New similar resources can

The technical requirements and the prequalification process of Fast Frequency Reserve (FFR)

then be added to the aggregated Reserve Unit without prequalification tests. However, increasing the approved capacity of the Reserve Unit requires a notification to Fingrid.

4.5 Documentation of prequalification test results

A free-format prequalification test record shall be delivered of the results of a prequalification test. The following information shall be recorded in the record:

- Measurement date
- Reserve Unit Name
- Activation frequency of the Fast Frequency Reserve

The measurement results shall be plotted on a graph that shows the test frequency and the active power of the Reserve Unit over time. If a supplementary test is performed on the basis of the actual network frequency, its results shall be shown in a separate graph. The activation frequency temporarily set for the frequency is documented.

The time-stamped frequency (depending on the test, a synthetic frequency signal or the network frequency) and the active power shall also be provided as an appendix to the record in the same format as the history data (see *Fingrid's reserve trading and information exchange guidelines*).

Calculation of the maintained volume of Fast Frequency Reserve

The Balancing Service Provider must report the maintained volume of Fast Frequency Reserve to Fingrid in real time. The reporting shall be done according to *Fingrid's reserve trading and information exchange guidelines.*

The volume of the Fast Frequency Reserve maintained can be calculated for the Reserve Units based on electricity production and energy storage facilities with the following equation:

 $C_{\rm FFR-Gen,} = \min(P_{\rm max} - P_{\rm set \, value} - C_{\rm FCR}, C_{\rm prequalified})$ (1)

 $C_{\rm FFR-Gen}$ is the maintained volume of Fast Frequency Reserve

 P_{max} is the current maximum active power of the Reserve Unit

 $P_{\text{set value}}$ is the set value of active power of the Reserve Unit

C_{FCR} is the maintained FCR-N and/or FCR-D capacity

 $C_{\rm prequalified}$ is the accepted volume of the Fast Frequency Reserve based on the prequalification test

For a Reserve Unit based on electricity consumption, the volume of the Fast Frequency Reserve can be calculated with the equation

5

The technical requirements and the prequalification process of Fast Frequency Reserve (FFR)

 $C_{\rm FFR-Load} = \min(P_{\rm load} - C_{\rm FCR}, C_{\rm pregualified})$ (2)

 $C_{\rm FFR-Load}$ is the maintained volume of Fast Frequency Reserve

 P_{load} is the power of the Reserve Unit, excluding any activated FCR or FFR power.

The power measurement used in the calculation shall fulfill the requirements on resolution and accuracy as stated in section 4.3

A potential activation of a Fast Frequency Reserve must not reduce the volume of the Fast Frequency Reserve maintained. The volume of the maintained Fast Frequency Reserve is zero, if the reserve generating functionality is switched off.

The Balancing Service Provider shall provide Fingrid a description of the implementation of the calculation of the maintained Fast Frequency Reserve. If a Balancing Service Provider has a more precise calculation method, it may be used upon Fingrid's approval.